

SERVING SOUTHEASTERN OHIO & NORTHERN WEST VIRGINIA'S OIL & GAS INDUSTRY

2

10

12

20

21

23

27

INSIDE INIS 1330E
THE CROW'S NEST
CALENDER OF EVENTS
BOARD OF TRUSTEES
GAS REPORT
REUTERS AI BOOM TO FUEL NAT. Gas
GAS AND OIL PRICING
SAFETY CORNER
SPRING GOLF OUTING
SPRING CLAY SHOOT
ENERGY INSIGHTS
SPONSORSHIP FLYER
MEMBERSHIP FORMS

SOOGA OFFICERS

PRESIDENT

WINNIE SINNETT

VICE PRESIDENT

DAN CORCORAN

SECRETARY

BARRY BOWERS

TREASURER

ABBY EICHMILLER

EXECUTIVE SECRETARY

KENDRA LANDAKER

THE INSIDER EDITOR

KATHY HILL

www.sooga.org

SOOGA's 46th Annual Membership Meeting



Pictured left to right is: Jerry James, Brian Chavez, Barry Bowers, Jared Stevens, and Steve Sigler.

SOOGA's Annual Meeting was a success. SOOGA would like to THANK all attendees, speakers, board members, and sponsors for making the 46th Annual SOOGA Spring Meeting a wonderful event. Please see pages 14 –19 for more details.

The new 2024 SOOGA Bylaws were voted and approved at the SOOGA Spring Meeting. To view you can go to our website at www.sooga.org or contact the SOOGA office to have a copy mailed.

SOOGA membership voted to Re-elect Ethan Bonnette and Robert (Bob) Matthey and also voted to elect two new Board Members, Eddy Grenert and Leroy Baker. Congratulations and welcome aboard!

Upcoming Events: SOOGA Spring Golf Outing at the Golf Club of West Virginia on May 17th, 2024. Please see page 20 for registration details.

SOOGA Spring Clay Shoot is at the Marietta Gun Club on June 14th, 2024. Please see registration on page 21.

THE CROW'S NEST



First off, I would like to start out by thanking everyone who worked to make the Spring Membership Meeting a success. It takes a lot of thought and planning to pull off an event like this and thank you to the membership for your continued support to the organization. We also need to thank all of the event sponsors as well. There was a lot of valuable information shared that day for some of issues facing our industry ,with the big one being the methane rule.

Moving on to some fun stuff, our Spring Golf Outing is coming up very soon, May 17th at the Golf Club of WV. You should have received the registration via email but is also on page 20 of this Insider edition, so get your teams entered . Also coming up soon after that, will be one of my favorite events, the Spring Clay Shoot at the Marietta Gun Club on June 14th. See page 21 for more information.

We also have a Bourbon Giveaway Drawing going on right now. If anyone one is interested in tickets, please get a hold of Kendra at the SOOGA office and she will get you taken care of.

Winnie Sinnett-President



2024 SOOGA Tentative Calendar of Events

SPRING GOLF OUTING

May 17th, 2024 Golf Club of West Virginia 482 Deerwalk Hwy Waverly, WV 26184

MAY 2024

Bourbon Giveaway Drawing (drawing held once all tickets are sold)

ERGON FISH FRY

June 12th, 2024

SPRING CLAY SHOOT

June 14th, 2024 Marietta Gun Club 1385 Gunclub Rd, Whipple, Oh 45788

INDUSTRY BOAT RIDE

July 26th, 2024 Valley Gem 601 Front Street Marietta, OH 45750

FALL GOLF OUTING

August 23rd, 2024 Venue TBA

FALL TRADE SHOW

September 19th, 2024 Venue TBA

FALL CLAY SHOOT

October 11th, 2024 Marietta Gun Club 1385 Gunclub Rd. Whipple, Oh 45788

NOVEMBER 2024

Gun Giveaway

Southeastern Ohio Oil & Gas Association **Board of Trustees - 2024 OFFICERS**

President

Henry (Winnie) Sinnett

Buckeye Oil Producing Co.

304-354-7962

Vice President Dan Corcoran

Theisen Brock, LPA 740-373-5455

Past President Jared Stevens

Stevens Oil & Gas 740-374-4542

Secretary **Barry Bowers**

Huffman-Bowers Inc. 740-342-5205

Treasurer **Abby Eichmiller**

Artex Oil Company 740-372-3313

Executive Secretary Kendra Landaker

SOOGA 740-374-3203

TRUSTEES

Kathy Hill

Ergon Oil Purchasing, Inc. 740-350-2804

Bob Matthey

Lippizan Petroleum, Inc. 304-869-3418

Ethan Bonnette

Artex Oil Company 740-373-3313

Christy Chavez

Reno Oil & Gas LLC. 740-373-5302

Casey Fritz

Artex Oil Company 740-373-3313

Jim Javins

Originator-App. Gas Supply 614-561-3118

Kevin Rothenbuhler

Utica Resource Operating 740-336-7831

Robert Gerst, Sr.

740-516-6623

Maureen Kertes

Utica Resource Operating 740-336-7831

Pat Altier

J.T. Well Services 740-347-0070

Eddy Grenert

Buckeye Oil Producing Co. 304-354-7962

Leroy Baker

Term Energy Corp. 304-643-4500

Did you know that you could save paper and receive your Insider via email? Contact us at mail@sooga.org to sign up.

Page 4

Southeastern Ohio Oil and Gas Association Gas Committee Report April, 2024

	Apr	Mar	change
Prices April, 2024			
NYMEX Settle -April - 2024	\$158	\$1.62	- \$0.04
One Year NYMEX strip (Apr, 2024Mar. 2025)	\$2.85	\$2.83	+\$0.02
Summer NYMEX strip for 2024 (May, 2024 - Oct., 2024)	\$2.34	\$2.25	+\$0.09
Winter NYMEX strip – 2024(Nov., 2024 – Mar. 2025)	\$3.42	\$3.37	+\$0.05
TCO Index Posting – April, 2024	\$ 0.00	\$1.23	-\$0.00
DTI Index Posting – April, 2024	\$ 0.00	\$1.19	-\$0.00

March 28, 2024 Storage Report:

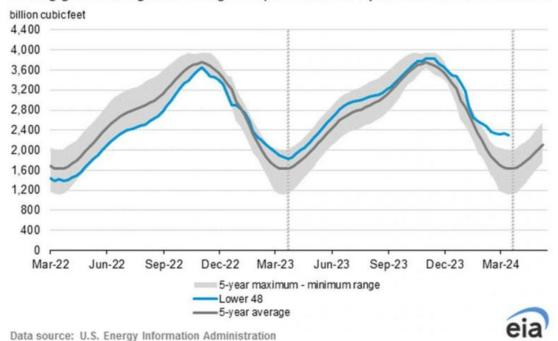
Region					Historical Comparisons			
	Stocks billion cubic feet (Bcf)			Year ago (03/22/2023)		5-year average (2019-2023)		
	3/22/204	03/15/24	net change	implied flow	Bcf	% change	Bcf	% change
East	387	406	-19	-19	346	11.8	308	25.6
Midwest	528	551	-23	-23	444	18.9	380	38.9
Mountain	166	166	0	0	83	100.0	87	90.8
Pacific	223	216	7	7	73	205.5	145	53.8
South Central	991	993	-2	-2	920	7.7	706	40.4
Salt	294	300	-6	-6	262	12.2	208	41.3
Nonsalt	698	694	4	4	658	6.1	498	40.2
Total	2,296	2,332	-36	-36	1,866	23.0	1,627	41.1

(continued from page 4)

Summary

Working gas in storage was 2,296 Bcf as of Friday, March 22, 2024, according to EIA estimates. This represents a net decrease of 36 Bcf from the previous week. Stocks were 430 Bcf higher than last year at this time and 669 Bcf above the five-year average of 1,627 Bcf. At 2,296 Bcf, total working gas is above the five-year historical range.

Working gas in underground storage compared with the 5-year maximum and minimum



Prices/Supply/Demand

- Supply: According to data from S&P Global Commodity Insights, the average total supply of natural gas rose by 0.3% (0.3 Bcf/d) compared with the previous report week. Dry natural gas production decreased by 0.4% (0.4 Bcf/d) to average 101.0 Bcf/d, and average net imports from Canada increased by 19.8% (0.7 Bcf/d) from last week
- Demand: Total U.S. consumption of natural gas rose by 6.3% (5.1 Bcf/d) compared with the previous report week, according to data from S&P Global Commodity Insights. Natural gas consumed for power generation fell by 0.4% (0.1 Bcf/d) week over week. Industrial sector consumption increased by 1.8% (0.4 Bcf/d) week over week. In the residential and commercial sectors, consumption increased by 18.3% (4.8 Bcf/d) driven by below-average temperatures across most of the country. Natural gas exports to Mexico decreased 1.4% (0.1 Bcf/d). Natural gas deliveries to U.S. LNG export facilities (LNG pipeline receipts) averaged 12.9 Bcf/d, unchanged from last week.

(continued from page 5)

Pricing:

- Henry Hub spot price: The Henry Hub spot price fell 13 cents from \$1.57 per million British thermal units (MMBtu) last Wednesday to \$1.44/MMBtu yesterday.
- Henry Hub futures price: The April 2024 NYMEX contract expired Tuesday at \$1.575/MMBtu, down 12 cents from last Wednesday. The May 2024 NYMEX contract price decreased to \$1.718/MMBtu, down 13 cents from last Wednesday. The price of the 12-month strip averaging May 2024 through April 2025 futures contracts declined 9 cents to \$2.728/MMBtu.
- Select regional spot prices: Natural gas spot prices fell at most locations this report
 week (Wednesday, March 21 to Wednesday, March 27). Price changes ranged from a
 decrease of \$1.14 at Algonquin Citygate to an increase of 21 cents at the Waha Hub.
 - Natural gas prices in the Northeast fell this report week despite a drop in temperatures across the region. At the Algonquin Citygate, which serves Boston-area consumers, the price fell \$1.14 from \$2.66/MMBtu last Wednesday to \$1.52/MMBtu yesterday. In the Boston Area, temperatures averaged 37°F, which was 7°F lower than the previous report week, leading to 195 heating degree days (HDDs), 50 HDDs more than last week and 23 HDDs above normal. Residential and commercial sector consumption in New England rose 36% (0.5 billion cubic feet per day [Bcf/d]), and natural gas consumption by the electric power sector rose 26% (0.2 Bcf/d) to meet higher space heating demand. The arrival and discharge of a liquefied natural gas (LNG) cargo at Constellation Energy's Everett LNG terminal in Boston, Massachusetts, provided additional natural gas supply to the region. At the Transcontinental Pipeline Zone 6 trading point for New York City, the price decreased 36 cents from \$1.73/MMBtu last Wednesday to \$1.37/MMBtu yesterday. In the New York-Central Park area, temperatures averaged 42°F this report week, 10°F lower than last week, leading to a total of 160 HDDs, up 70 HDDs from the previous report week and 21 HDDs above normal. Residential and commercial sector consumption in New York and New Jersey rose 48% (1.6 Bcf/d) this report week, according to data from S&P Global Commodity Insights, due to the colder weather, driving almost all of the increase in consumption.

Forward price estimates for 1024

Estimates from 140 oil and gas firms in the Dallas Fed Energy survey during the last quarter, the averages were Henry Hub would be \$2.59 in 2024. The low was \$1.50, and the high forecast was \$7.00. The Henry hub was at \$1.44 during the survey.

Page 7





AI boom to fuel natural gas demand in coming years

Story by Reuters News Service

A spike in power usage from artificial intelligence (AI) data centers could significantly boost natural gas demand in the second half of the decade, analysts at investment banker Tudor Pickering Holt & Co said in a recent report.

As much as 8.5 billion cubic feet per day of natural gas could be required additionally to match the rise in demand, the report added.

US power and technology companies have expressed concerns that the country's electrical systems are not expanding fast enough to meet the rapidly growing power needs of technology such as Generative AI, prompting data centre businesses to sometimes bypass utilities and strike deals directly with power producers or build their own supply.

The uptick in overall demand has added to a nationwide queue of requests for power generation and energy storage projects to connect to the grid, which swelled to 2,600 gigawatts in 2023 from 2,000 gigawatts in 2022, according to the latest data from Lawrence Berkeley National Laboratory.

According to the report, natural gas prices could average \$4 per million British thermal units during the second half of the decade.

Natural gas prices touched a three-and-a-half-year low in February to \$1.61 per mmbtu largely due to mild winter weather, forcing many producers to curtail their production.

The analysts expect pipeline operators such as Kinder Morgan (KMI.N), Williams (WMB.N) and Energy Transfer (ET.N) to be in the best position to take advantage of the growing gas demand, while gas producers such EQT (EQT.N) and Chesapeake Energy (CHK.O) would also benefit.

The report estimates current power demand from data centres at 11 gigawatts (GW), which, in the base case, is expected to grow to 42 GW by 2030.

The report added that, at its base case, around 2.7 bcfd of incremental natural gas would be required by 2030.

Provided by SyndiGate Media Inc. (Syndigate.info).

WHICH OF THESE COMMON PETROLEUM PRODUCTS DO YOU HAVE?



Ammonia
Antifreeze
Antihistamines
Antiseptics
Artificial turf
Artificial leather
Artificial limbs
Aspirin
Balloons
Ballpoint pens
Bandages
Boats
Bug spray

Candy oils Car battery cases Car sound

Candy paraffin

insulation Cassettes Caster oil

Cameras

Candles

Chewing gum Chloroform Cleaning fluid

Clothing

Cold cream Combs

Cortisone Crayons

Credit cards Dashboard

Denture adhesives

Dentures Deodorant Detergents Dice

Electrical tape

Epoxy Paint

Ether

Ethyl alcohol Eyeglasses

Fabric dyes Fan belts

Fertilizers Fishing rods

Fishing boots

Floor wax Folding doors

Food fats

Food packages Food preservatives

Footballs Fruit ripeners

Furniture polish Glue

Glue
Glycerin
Golf balls
Guitar strings
Hair coloring
Hair curlers
Hand lotion

Hand lotion Hearing aids Heart valves

House paint Ice cube trays Ice buckets Ice chests

Ink

Insect repellent

Lacquers Life jackets

Linoleum Lipsticks

LP Records

Lubricants Luggage

Medicine

Milk cartons Model cars

Motorcycle helmets

Mouthwash Movie film

Nail polish

Nail polish remover

Newspaper ink

Nose drops Nylon fabric

Nylon rope Oil filters

Paint brushes

Paint rollers Paints

Pajamas Panty hose

Parachutes Peat moss

Perfumes

Permanent-press clothes

Permanents Petroleum jelly Photo film

Pillows Plastic furniture

Plastic bags Plastic wraps

Purses

Rayon fabric Refrigerants

Refrigerator linings Roofing shingles

Rubberized fabric Rubbing alcohol

Safety glass Shampoo Shaving cream

Shoes

Shower doors

Shower curtains

Slacks

Soap dishes

Soaps

Soft contact lenses

Solvents Speakers

Sports car bodies

Sweaters

Synthetic vitamins

Tear gas Telephones

Tennis racquets

Tents

Textile oils

Tires TNT

Toilet seats
Toothbrushes

Toothpaste

Transparent tape

Trash bags
TV cabinets

Typewriter ribbons

Umbrellas

Unbreakable dishes

Upholstery

Vacuum bottles

Varnishes

Vitamin capsules Water pipes

Yarn





Page 10

GAS PRICING 2024

MARCH 2024

NYMEX Settlement: \$1.615

Inside FERC/EG SP/DTI: \$1.230 (Basis: -\$0.385)

Inside FERC/TCO:\$1.230 (Basis: -\$0.385)

APRIL 2024

NYMEX Settlement: \$1.575

Inside FERC/EG SP/DTI: \$1.270 (Basis: -\$0.305)

Inside FERC/TCO:\$2.020 (Basis: -\$0.255)

OIL PRICING 2024

ERGON OIL PURCHASING WEST VIRGINIA MONTHLY AVERAGE FOR OHIO AND WEST VIRGINIA

FEBRUARY Ohio/WV Tier 1: \$75.5859

FEBRUARY Ohio/WV Tier 2: \$72.5859

FEBRUARY Ohio/WV Tier 3: \$70.5859

FEBRUARY Marcellus/Utica Condensate: \$57.5859

FEBRUARY Marcellus/Utica Medium: \$75.5859

FEBRUARY Marcellus/Utica Light: \$66.5859

MARCH Ohio/WV Tier 1: \$79.5455

MARCH Ohio/WV Tier 2: \$76.5455

MARCH Ohio/WV Tier 3: \$74.5455

MARCH Marcellus/Utica Condensate: \$61.5455

MARCH Marcellus/Utica Medium: \$79.5455

MARCH Marcellus/Utica Light: \$70.5455

Tier 1 - 150 + net barrels of crude oil.

No more than 2.5% BS&W (if the BS&W is over 2.5% it will then qualify for Tier 2 pricing) If trucking is able to load 160 net barrels of oil and other Tier 1 criteria are met, Ergon Oil Purchasing will waive the BS&W limit)

Tier 2 - 60-149.99 net barrels of crude oil

Two Stops within 10 miles

Tier 3 - 30-59.99 net barrels of crude oil

Please contact Ergon at 1-800-278-3364 for clarification on split load pricing

The Marcellus/Utica Shale produced crude oil will be purchased based on the monthly average for the following postings:

38.0-49.9 API Gravity—Marcellus/Utica Medium crude oil

50.0-59.9 API Gravity—Marcellus/Utica Light crude oil

60.0+ API Gravity-Marcellus/Utica Condensate

Other parameters will be evaluated on a farm by farm basis.

You can now find EOP WVA Crude Oil Price Bulletin on the internet at:

www.ergon.com

OIL PRICING 2024

AMERICAN REFINING GROUP AVERAGE

2/21 to 2/29 Group 1 OH: \$76.69

Group 2 OH: \$73.69

Group 3 OH: \$71.69

3/01 to 3/10 Group 1 OH: \$77.89

Group 2 OH: \$74.89

Group 3 OH: \$72.89

3/11 to 3/20 Group 1 OH: \$79.75

Group 2 OH: \$76.75

Group 3 OH: \$74.75

3/21 to 3/31 Group 1 OH: \$80.87

Group 2 OH: \$77.87

Group 3 OH: \$75.77

4/01 to 4/10 Group 1 OH: \$84.95

Group 2 OH: \$81.95

Group 3 OH: \$79.95

4/11 to 4/20 Group 1 OH: \$83.45

Group 2 OH: \$80.45

Group 3 OH: \$78.45

ARG GROUP PRICING CATEGORIES AND DEFINITIONS FOR PENNSYLVANIA GRADE CRUDE OIL (LEGACY)


Group 1 (OH/PA/NY) – 150.0 net barrels of crude from 3 stops within 10 mile, with a BS&W of 2.5% or less (If able to load 160 net barrels the BS&W will be waived)

Group 2 (OH/PA/NY) - 60.0-149.99 net barrels from 2 stops

Group 3 (OH/PA/NY) - 30-59.9 net barrels from single location

For questions relating to ARG Group Pricing or Utica / Marcellus Shale pricing, please contact: Bill Murray, VP-Crude Supply & Logistics- 330-649-2832; bmurray@amref.com

www.amref.com





Katie Cooke, ChHC®

Senior Vice President

CBIZ Employee Benefits

A division of CBIZ Benefits & Insurance Services, Inc.

6801 Brecksville Road Door N | Independence | OH | 44131

P.O. Box 31420 | Independence | OH | 44131

Cell: (216) 244-3288

kathleen.cooke@cbiz.com

Carbon Monoxide vs. Carbon Dioxide:

What Is the Difference?

Carbon monoxide (CO) and carbon dioxide (CO2) are two gases commonly present in industrial processes. While they have similar-sounding names, they have vastly different properties and applications. You need to understand their differences, as they can pose serious risks to human health, the environment, and your business. Read on to learn more about the key differences between carbon monoxide and carbon dioxide.

CARBON MONOXIDE (CO)

Carbon monoxide is a colorless, odorless, and poisonous gas produced by the incomplete combustion of fossil fuels such as coal, oil, and gas. CO is highly flammable, and it can form explosive mixtures with air. Various industrial processes use it, such as producing methanol, hydrogen, and synthetic gas. However, if not handled and used properly, CO can pose serious health risks. It can cause headaches, nausea, dizziness, and, in severe cases, unconsciousness and death.

CARBON DIOXIDE (CO2)

Carbon dioxide is a colorless, odorless gas that's a byproduct of respiration and the combustion of fossil fuels. Many industrial processes also use it, such as carbonation of beverages, refrigeration, and fire suppression. Compared to CO, CO2 is less toxic and doesn't pose an immediate danger to human life in low concentrations. However, it has a significant role in the greenhouse effect, contributing to the warming of the earth's atmosphere.

PROTECTING AGAINST BOTH

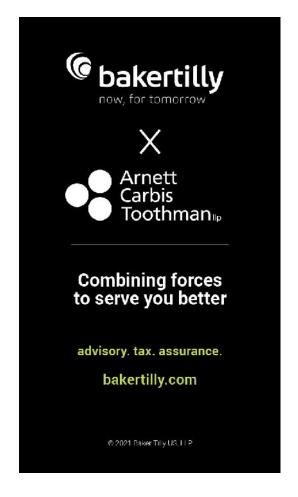
Despite the differences between carbon monoxide and carbon dioxide, they both require certain precautions in industrial settings. For facilities handling or producing high levels of CO, they need to outfit the entire environment with adequate sensing and warning systems. Additionally, workers should have proper training and wear PPE before risking CO exposure in the workplace.

While CO2 leaks are far less dangerous than CO ones, having a quality <u>carbon dioxide sensor</u> is still crucial. This device can alert you of potential leaks, helping protect the environment from harmful greenhouse gases. Additionally, reliable CO2 detection devices reduce resource loss during leaks, saving your business money and helping you maintain regulatory compliance!

Although carbon monoxide and carbon dioxide share some similarities, their differences are profound and crucial to understand, especially in industrial settings. Both gases play significant roles in various applications but can pose risks to human health and the environment if not properly managed. Ensure better protection at your facility by browsing our selection of gas detectors at CTI today!

Page 13







Thank you to our 2024 Sponsors

Gold Level:





Silver Level:





Bronze Level:













Plant Oil Production

2024 Spring Meeting Supporters

American Refining Group, Inc.
Artex Oil Company

A.W. Tipka Oil & Gas Company

Bickle Insurance Services

Buckeye Oil Producing Co.

Canaan Industries, LLC

CBIZ, Inc.

Cemenco Services

Chavez Well Services, LLC

DeepRock Disposal Solutions, LLC.

Enbridge Gas Ohio

Electric, Motors & Pumps, LLC

Ergon, Inc.

Fairfield by Marriot

Full Circle Oil Field Services, Inc.

Formation Cementing, Inc.

Gas Field Services, LLC

HAD, Inc.

Infinity Natural Resources

Murphy Oil, Corp.

Ohio Natural Energy Institute

Ohio Oil and Gas Association

Perkins Supply, Co.

Plant Oil Production

Reno Oil and Gas, Co.

Sound Energy Company

Stevens Oil and Gas, LLC

Stonebridge Oilfield Services

SSP

THANK YOU!

SOOGA's 46th Annual Spring Meeting



Pictured: SOOGA President Winnie Sinnett



Pictured: Jon Hinson, Range Resources



Pictured: Martin Shumway, Locus Bio-Energy Solutions



Pictured: Robert Hodanbosi, Ohio EPA



Pictured: Dan Corcoran, Theisen & Brock, LPA



Pictured: Bruce Tague, Ohio Natrual Energy Institute

(continued from page 15)



Pictured: Casey Fritz, Artex Oil Co.



Pictured: Rob Brundrett, Ohio Oil and Gas Association



Pictured: ☐ Parkins, Ohio Department of Natural Resources



Pictured: Robert (Bob) Matthey, Lippizan Petroleum



Pictured: Brian Chavez, Ohio State Senator



Pictured: Dorinda Byers, D. Byers & Associates

(continued from page 16)



Pictured left to right: Bruce Tague and Dorinda Byers



Pictured left to right: Jamie Booth, Charlie Shilling with Washington County Commissioners and Don Jones, Representative



Pictured: Jerry James, Artex Oil Co.

Presentations can be viewed on the SOOGA website at www.sooga.org.

(continued to page 18)

THE INSIDER Page 18

(continued from page 17)



Pictured: Jared Stevens receiving the Workhorse Award



Pictured: Barry Bowers receiving the Workhorse Award



Pictured: Brian Chavez receiving the Past President Award



Pictured: Steve Sigler receiving the Hall of Fame Award



Pictured: Jerry James receiving Lifetime Achievement Award



Page 19

(continued from page 18)







Southeastern Ohio Oil & Gas Association 2024 Spring Golf Outing May 17th, 2024 Golf Club of West Virginia 482 Deerwalk Hwy Waverly, WV 26184

Registration: 8:00am			
Shot Gun Start: 9:00am	Contact Name		
Format: 4 Person Scramble. Lunch at the turn. Golf Scores will be emailed on May 20th	Contact Phone#		
Tournament and Skins game will be flighted. First, Second and Third Place Prizes. Package includes: Green Fees, Cart, Skins game on course refreshments and Lunch. Skill Prizes: Longest Drive, Closest to Pin, Longest Putt, Straightest Drive, Mulligans \$5/each(only 2 per player) Available. Registration Deadline May 10th A	# of Golfers - \$100(per golfer) # of Carts Tee Sponsor - \$100.00 Lunch Only - \$ 12.00 Total Due \$ List of Golfers:		
Registration-Deadline May 10th &	& No Refunds after May 15th, 2024		
Method of payment: Make checks payable to Southeastern Ohio Oil & Gas Association	Credit Card#Exp. Date		
Bill Me Check MasterCard Visa American Express Discover	(print) Name on Card Signature		

Mail to: 2167 State Route 821 Ste. A Marietta, OH 45750 Email to: mail@sooga.org or Fax to: 740-374-2840

TEAMS LIMITED TO 25 FOURSOMES

Disclaimer for SOOGA Events: In registering for this event, you hereby acknowledge and agree that you, your employees, agents, and invitees, shall assume all risks, and waive any and all claims against the Southeastern Ohio Oil and Gas Association ("SOOGA"), its Board of Trustees, Officers, Members and/or Staff, arising out of your attendance at this event, including travel to and from the event, and any injury or death that may arise out of or result from exposure to Coronavirus (COVID-19). You further agree to defend, indemnify, and hold harmless SOOGA, its Board of Trustees, Officers, Members and/or Staff from and against any and all claims, injuries, losses, or damages arising from any negligent acts or omissions during said event by you, your employees, agents, and invitees.



SOOGA 2024 SPRING CLAY SHOOT



Friday June 14th, 2024
9:00am Registration - Shoot time 10:30am
Marietta Gun Club
1385 Gunclub Rd, Whipple, Oh 45788
75 ENTRY FEE INCLUDES.

\$75 ENTRY FEE INCLUDES:

100 BIRD SPORTING CLAYS ROUND & LUNCH

Three Class Awards: Master -Intermediate -Novice "MYSTERY STATION" TOP SHOT QUALIFIER



BRING FIREARM & 100 ROUNDS OF AMMO. EYE AND EAR PROTECTION REQUIRED (You can bring your own ATV or UTV)

Door Prizes: Must Be Present to Win

Name:	
Company:	
Number of Attendees _	
☐ Entry Fee: \$75.00 (1	Per Person) Station Sponsor: \$75.00 Total \$
☐ Bill Me ☐ Check	Credit Card: Visa MasterCard Discover
Card#	Exp. Date
Signature MAII FA	V on FMAIL FORM TO: 2167 St. Dt. 921 Sto A. Monietto, OH 45'

MAIL, FAX or EMAIL FORM TO: 2167 St. Rt. 821 Ste A, Marietta, OH 45750, Fax 740-374-2840, or email mail@sooga.org.

Contact the SOOGA office for any questions at 740-374-3203

RSVP BY: Friday June 7th, 2024 (No refund after this date).

SOOGA reserves the right to make changes or cancel this program due to insufficient registrations.

CANAAN INDUSTRIES LLC

Customized Natural Gas Compression

Purchase/Lease/Field Repair





- Complete drop-in units built to your specs.
- · Ladder-style base won't accumulate dirt and oil
- · Murphy operating & safety controls
- Quincy, Corken and Gardner-Denver compressors
- Refurbish your existing unit
- All controls built in-house
- Square D electrical components
- Gas or electric driven
- impressors Gas or electric driver

Visit our web site at www.canaanindustries.com



Chris Deem Canaan Industries LLC 12845 Burbank Rd - Burbank, Ohio 44214 Phone (330) 464-1510







Spreadsheet Automation Solutions

Andrew Milburn (330) 605-3145 or

Go to → millstreamsolutions.com

Let your computer work for you.



Expert Advice in Reviewing, Interpreting and Challenging Line Loss Discrepancies 30 plus years Experience in Chart

30 plus years Experience in Charl Integration & Gas Measurement

MOA APPROVED

NEW CUSTOMER SPECIAL: First 2 months Free, then 15% off your current Rate

Jim Shoots & Justin Gilmore – 937-795-7042 Martha Nutter – 740-350-7696

885 Beebe Rd, Waterford, Ohio 45786

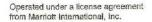
Email- chartintergration@gmail.com

PEGGY BARKER

GENERAL MANAGER

Fairfield Inn & Suites Marietta

200 Cherry Tree Lane Marietta, OH 45750 Marriott.com/PKBF! T 740.374.3000 peggy.barker@marriott.com





PERKINS SUPPLY, INC.

OILFIELD & INDUSTRIAL SUPPLIES 2966 Northwest TPke. Pennsboro WV 26415-9624

Clay M. Perkins Vice President Donna DeLancey Manager

Phone: 304-659-3570 Fax: 304-659-3575 Email: perkinssupply@yahoo.com

SOOGA's Energy Insights

Hosted by Johnny Wharff Saturdays @ 9 A.M.

This program on the radio is brought to you by the Southeastern Ohio Oil and Gas Association and can be heard every Saturday at 9 A.M. Listen to the program on any of these five stations:



Previous episodes can be found on SOOGA.org or by searching for Energy Insights WMOA on YouTube. SOOGA's Energy Insights recently traveled to Washington DC to get a perspective of the industry on a federal level. Please listen to episodes from members of the Energy and Commerce Committee as well as the person in charge of the Environmental Protection Agency (EPA) Administrator Andrew Wheeler.

The Capitol Hill playlist:

https://www.youtube.com/playlist?list=PLUcBXfTWJF4N6dqRCL4byVHhnnlpmA-by

All episodes:

https://www.youtube.com/playlist?list=PLUcBXfTWJF4MK5_1jUyxiQnMFRD_eCdne

The most recent 10 episode titles are listed here.

Energy insights - Rob Kimble WVOA Radio	Energy Insights - Tyler Levengood WMOA Radio
Energy Insights - Bruce Levengood	Energy Insights - Kevin Rothenbuhler
WMOA Radio	WMOA Radio
Energy Insights - Greg Kimble	Energy Insights George Brown
WMOA Radio	WMOA Radio
Energy Insights - Mo Curtis	energy Insights - Wally Kandel
WMOA Radio	WMOA Radio
Energy Insights - Nate Levengood	Energy Insights - Mike Jacoby
WMOA Radio	WMOA Radio

THE INSIDER Page 24




1-800-301-6926 1-740-453-6926 Pres. Brian G. Jasper P.O. Box 2667 Zanesville, OH 43702-2667



Oil Well Cementing * Pumping * Plugging Wire Line Measure and Minor Industrial Cleaning







P.O. Box 555 Rosedale, VA 24280 276-880-2323



Customer Focused - Service Driven

Purchasing Light Sweet Paraffinic and Utica Crude Oil throughout the **Appalachian Region**

Bill Murray **VP-Crude Supply** 330-224-4408 bmurray@amref.com

www.amref.com



Oil Gathering Corp. 649 Mitchells Ln Marietta, OH 45750 (740) 374-9355

B D Oil Gathering Corporation is a full service crude oil purchaser and transporter.

Our company was established in 1993 with genuine commitment to professional & personalized service.

- Oil pick-ups within 3-5 days(weather permitting)
- Pays an average monthly price. Payments are disbursed on the 10th of every month(unless it is a weekend or
- Provides 24 hour Emergency Service through a pager service 740-568-2589



Alan and Sarah Tipka 2421 Johnstown Rd. NE Dover, OH 44622

Office: 330-364-4333 Fax: 330-364-1219 Email: Tipka@aol.com

KYTX Oil & Gas, LLC

Charles N (Nick) Reel, PE Vice President Operations P.O. Box 569 Gray, KY. 40734 606-765-0991 nreel@gnrmc.com

Purchasers and Producers of Oil and Gas Wells

THE INSIDER Page 26









SOOGA'S 2024 EVENT SPONSORSHIPS

Platinum - \$2000 & up Gold- \$1000 - \$1999 Silver- \$500 - \$999 Bronze- \$100 - \$499 Platinum - \$1500 & up Gold- \$1000 - \$1499 Silver - \$500 - \$999 Bronze- \$100 - \$499 Platinum - \$1500 & up Gold- \$1000 - \$1499 Silver- \$500 - \$999	SOOGA's Spring Membership Meeting April 11th, 2024 ESB Community Building 619 St. Rt. 821 Marietta, OH 45750 Spring Golf Outing May 17th, 2024 VENUE TO BE DETERMINED Spring Sporting Clay Shoot June 14th, 2024 Marietta Gun Club 1385 Gun Club Rd.,	Company acknowledged at each event sponsored Spring Tee Sponsor (\$100)			
Bronze- \$100 - \$499	Whipple, OH 45744	Spring Station Sponsor (\$75)			
Platinum - \$1500 & up Gold- \$1000 - \$1499 Silver- \$500 - \$999 Bronze- \$100 - \$499	SOOGA Annual Industry Appreciation Boat July 26 th , 2024 The Valley Gem 531 Front Street Marietta, OH 45750	Ride			
Platinum - \$1500 & up Gold- \$1000 - \$1499 Silver- \$500 - \$999 Bronze- \$100 - \$499	<u>Fall Golf Outing</u> August 23 rd , 2024 VENUE TO BE DETERMINED	Fall Tee Sponsor (\$100)			
Platinum - \$1500 & up Gold- \$1000 - \$1499 Silver- \$500 - \$999 Bronze- \$100 - \$499	Annual Trade Show September 19 th , 2024 VENUE TO BE DETERMINED				
Platinum - \$1500 & up Gold- \$1000 - \$1499 Silver- \$500 - \$999 Bronze- \$100 - \$499	Fall Sporting Clay Shoot October 11 th , 2024 Marietta Gun Club 1385 Gun Club Rd., Whipple, OH 45744	_ Fall Clay Station Sponsor (\$75)			
Energy Insights: 2023 Radio Advertising Sponsorships WMOA AM 1490 Marietta, OH 45750 \$100 per Episode Programs run every Saturday morning at 9am on WMOA AM 1490 \$300.00 for 4 Episodes (To hear past episodes visithttp://wmoa1490.com/podcast)					
Method of Payment Bill Me Check (Please make checks payable to some standard of the check of the checks payable to some standard of t	Address: Contact: Phone#				



Southeastern Ohio Oil & Gas Association

2167 State Route 821 Ste A Marietta, 0H 45750-1196 740-374-3203, 740-374-2840 Fax

Email: mail@sooga.org

Serving the industry for more than 45 years.

Southeastern Ohio Oil and Gas Association 2023 Membership & Advertising Form

		Date:	Date://		
Name		Company	Ti	tle	
Address_		City	State	Zip	
Phone—		Fax	Email		
\$200 Annually \$125 Annually		e (Additional employees of Company)			
\$100 Annually \$50.00 Annually	Royalty C	Owner /Non-Operating Investor			
Independent Pacl	- Speci	ial Acknowledgement—Logo/ad at all associa			
- One free ticket to Association Golf or Clay Shoot outing (OF YOUR CHOICE) Producer Package \$250.00 - Special Acknowledgement—Logo/ad at all association events & functions					
Welltender Packa	ltender Package \$150.00 - Special Acknowledgement—Logo/ad at all association events & functions				

For additional advertising options visit: www.sooga.org

The information presented herein is for informational purposes only and should not be considered as legal or other professional advice. To determine how various topics may affect you individually, consult your attorney and/or other professional advisors. Southeastern Ohio Oil & Gas Association, its Board of Trustees, Officers, Members and/or Staff are not liable or responsible for any damage or loss resulting from the use of information in this publication or from inaccuracies contained herein.